## **ZOO QUARTET**



Before you print the 20 playing cards, make sure you have some thick paper to make them sturdy. Print the cards on a colour printer. Then, cut out the cards along the black lines.

You can play two different kinds of quartet with these cards.

## **COLOUR QUARTET**



First, the cards are mixed and shared out to the players. Every player checks their cards. If they already have a quartet, they may place these cards in front on the table. A quartet is made of four matching cards (e.g. four green cards from C1 to C4).



Now it's the turn of the player sitting left to the dealer. They ask one of the other players for a card that they are missing (e.g. the red card B2). If the other player has this card, they hand it over to the player who asked for it. This player may now ask for another card.

If the other player does not have the missing card, it is their turn now. They may now choose one of the other players and ask for a missing card.



## TRUMP QUARTET




In the beginning the cards are mixed and shared out to the players. Every player has to hold their cards in a way that they can only view the card at the top.

The youngest player begins and selects one of the values of their top card. They read it out loud (e.g. "Speed: up to 10 km/h"). Now, the other players read out the value for the animal on their card at the top. The player who has the card with the highest number will win the round and receive the cards of his fellow players. Now they may place them under their stack together with their own card. It is his turn now.

If two or more players have the same value, another value from the same cards has to be selected.











ALLIGATOR B 1




































Marmots retreat to their den during winter for hibernation. During this time, their body temperature drops to 6 degrees.

